LIMONERO GREEN SUITES





ITALL STARTED WITH A SIMPLE THOUGHT...


The demand for luxury villas with low maintanence on Las Colinas Golf & Country with views is high, but the remaining plots does not offer this.

Let's move the villas up in the heights with private swimming pools and stunning views.

Let's create Limonero Green Suites

Jacob M. Laugesen, Partner





O2.

INTRUCTION

O9.
THE TEAM

10.
LAS COLINAS

12.

13.

14.

19.

26.

32.


40.
SPECIAL FEATURES

44.
COMMUNAL AREAS

CONTACT DETAILS

table of contents





Next Level Apartments

Limonero Green Suites

Green Estates presents a new type of apartments in the Limonero Urbanization on Las Colinas Golf & Country Club with a combination of modern and traditional Mediterranean Arheitecture. Limonero Green Suites is a mix between an apartment and a villa.

The first developments consists of 16 luxury apartments with huge terrases overlooking the surrounding natural green area. All ground floor and top floor apartments have private swimming pools. The middle floor apartments are all prepared for jacuzzi.

All apartments have access to the communal swimming pool as well as the fitness room.

On Las Colinas Golf & Country Club you will furthermore find a wide variaty of amenities for the property owners such as tennis, padel-tennis, fitness, massage, golf, trekking and much more. Inside Las Colinas Golf & Country Club you will also find a number of restaurants as well as a mini market with fresh baked bread and much more.



Meet the team

Green Estates

Background; *Lise* and *Henning Jørgensen* has been producing pre-fabricated bathrooms for more than 40 years, and is today producing more than 10.000 bathrooms per year. They have created an investment company, Højmarksvej Holding, which is the primary investor in Green Estates SL. Højmarksvej Holding has a high standard on their investments and development projects.

Jacob Laugesen has been in the Spanish property sector since 2006, working as a real estate agent and with some of the biggest developers in the area of Costa Blanca/Costa Calida. In addition Jacob has a Masters degree in Interior design and Architechture from Barcelona Superior Design School.

Andres Morales is might known to the public as a famous name - yet, but if you walk around Las Colinas Golf & Country Club or in general Costa Blanca, your eyes will for sure be drawn be his designs of villas and apartments. On the Costa Blanca North one of the most iconic villas, made the last 10 years is designed by Andres.

Mayte Fernandez is rapidly becoming one of the most sought after designer and render artists in Spain. With her fast understanding of the clients wishes, she creates spaces that not only look photo real, but also makes her clients eagering to move into their new homes.

Vision for the project

Henning says "we have gained the interest in Las Colinas Golf in what we were looking for a holiday home in Spain. We got a superb impression of the resort from the first visit. We therefore chose to buy a holiday home at the resort.

In addition, we have learned that Las Colinas values quality and the development of the project to such an extent that we can see ourselves in the development of projects at the resort. We therefore chose, together with Jacob Laugesen, to enter into a collaboration with Geosem on the development of villas on 10 building plots in Mimosa urbanization. Based on the good experiences we are therefore carrying on with Limonero Green Suites".

Jacob says "As a real estate agent, I have seen how Las Colinas has been developed from orange fields to the unique and stunning resort we see today. Our first development in Mimosa has been a good development, which is why we are happy to proceed working together with Las Colinas Golf & Country Club in Limonero Green Suites".

The idea for Limonero Green Suites is to take for size and quality of the villas and make them as apartments with stunning views to the golf course and the Meditarranean Sea. This in combination with low maintanence and the amenities of the community we believe to have created a new type of home on Las Colinas.



Henning Jørgensen President *Owner, Højmarksvej Holding*



Jacob Laugesen Director Partner



Lise Jørgensen Technical Co-ordinator *Owner, Højmarksvej Holding*



Andres Morales Chief Architect Partner, GESTEC



Mayte Garcia Fernandez Head of Design *Mayte Design*



Welcome

To a world apart

In Campoamor, to the south of Alicante, there is a place which is dierent: Las Colinas Golf & Country Club. A 330-hectare valley between hills, near the sea, with a championship golf course running through it.

An eco-friendly development with low housing intensity, which blends into the surroundings. The ideal place to escape to and enjoy 200,000 sq. metres of beautiful countryside and scenic walks through indigenous flora, and orange and lemon groves.

Las Colinas Golf & Country Club is a development which blends into and respects the natural surroundings and the environment.

The project design includes a sustainable development and environment protection measures plan drawn up by Valencia Universidad Politécnica. This plan controls noise and light pollution and promotes landscaping with native trees and plants.

Moreover, 200,000 sq. metres of natural areas, with walks through indigenous vegetation, have been preserved.



The golf course extends across the valley between the hills, adapts to the unusual lie of the land and blends naturally into the landscape.

The width of its fairways, the design of its extensive undulating greens, and the numerous tees at each hole give it great versatility and mean that it is suitable for professional competitions, while also oering any player a pleasant, enjoyable and aordable game.

Just a short drive from Las Colinas Golf & Country will you find the private beach Club. With private parking and located first line to the La Glea beach in Campoamor you will easy spend a day here.

If not in mood for golf or beach you can try the sports facilities on the resort, the International Falconry school, sail on the Mar Menor and Mediterrasnean Sea or many of the other activities to be found on Las Colinas Golf & Country Club.





Golf

Award winning Golf Course

Designed by Cabell B. Robinson located in the valleys of the resort and blending naturally in between the hills, lakes and greenery you will find a world class 18 hole golf course on Las Colinas Golf & Country Club.

Before teeing off you will find pyramids with balls on the driving range, a leveled putting green and the short game practice area designed by European Tour Winner Miguel Angel Jimenez.

Throughout the 18 holes you will find your eyes being automatically dragged by the stunning nature.

The golf course itself is fully enjoyable for all levels and ages. The fairways are wide, the greens are undulated and with 5 different tees at each hole you will be able to play the course in different ways.

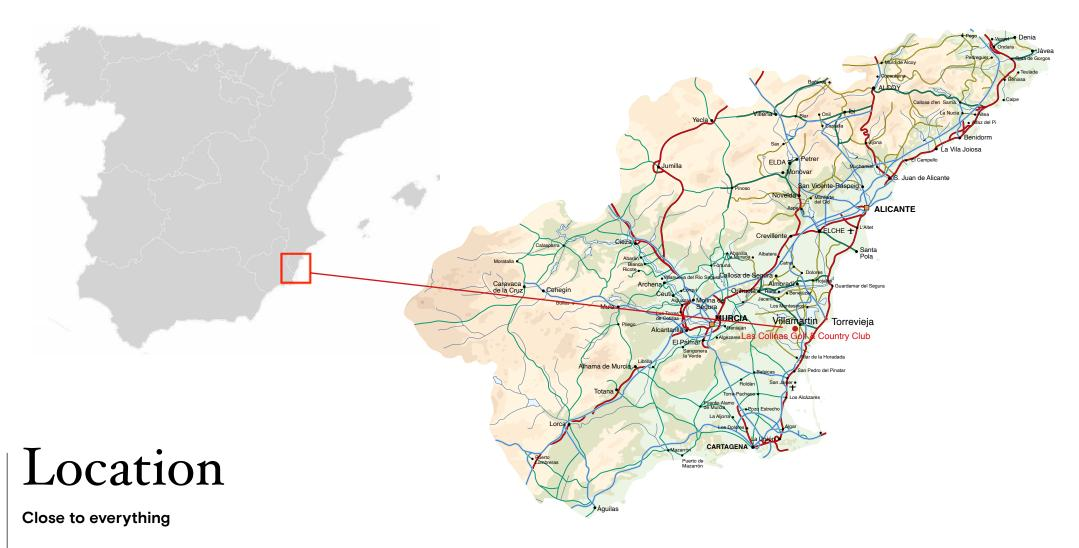








Qualifying School Venue



Las Colinas Golf & Country Club is located in short distance to two international airports, cities, blue flag beaches and lovely restaurants.

Alicante and Covera Internation airports: 1 Hour

Beach Club: 10 Minutes Villamartin: 5 Minutes Torrvieja: 20 Minutes Elche: 30 Minutes Cartagena: 30 Minutes

Alicante: 1 Hour Murcia: 1 Hour



Climate

Unbeatable on Costa Blanca South

Due to a micro-cliamte the weather on the Costa Blanca is amongst the best and most stabile you can find throught out Europe. Especially in the Southern part where you also find Las Colinas Golf & Country Club.

With more than 320 days of sun per year, you will yourself being able to enjoy the stunning nature, sports, walks, beaches and much all-year around around.

The area of Costa Blanca South is blessed with the position of the surrounding mountains (slightly) inland and lakes, which creates a climate with superb winter and a perfect summer temperature.

Throughout the winter months the area is filled with professional athletes (football, tennis, golfplayers etc.) preparing the season in the warm surroundings.



Statistics

	Jan	Feb	Mar	Apr	May	Jun	Jul	Aug	Sep	Oct	Nov	Dec
Ave Temp °C	11,5	12,4	13,7	15,5	18,5	22,2	24,9	25,5	23,1	19,1	15,2	12,5
Ave Max Temp °C	16,8	17,8	19,2	20,9	23,6	27,2	30,1	30,6	28,4	24,4	20,4	17,6
Ave Min Temp °C	6,2	7,0	8,2	10,1	13,3	17,1	19,7	20,4	17,8	13,7	10,0	7,3
Ave Rain Days	4	3	4	4	4	2	1	1	3	4	4	4
Ave Hours Sun	239	258	309	373	376	383	394	367	316	281	231	225









Exteriors 15

Foundations and Structure

Roofing

Masonry

Facade

Carpintry

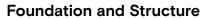




Steel
The concrete is reinforced
with steel: B-500SD







Foundation; Solid reinforced conctrete slab

Structure: Mixed concrete and steel structure. Reinforced concrete retaining walls.







Water proofing

acoustic insulation and waterproofed with asphalt sheet.

Sound Proofing
To reduce the sounds between

the floors, we are sound-reducing systems between each floor.




Roof

Flat roof with thermal and acoustic insulation and waterproofed with asphalt sheet. Finishes with porcelain flooring to match the design project. On solarium and uncovered ground floor terraces with anti-slip stoneware.

Non-passable flat roof with XPS 12 cm insulation in the covered area. Thermal and acoustic insulation and waterproofing with asphalt sheet





Brick

Exterior wall with ceramic bricks of 12 cm

Rockwool

4 cm of insulation Rockwoll or similar and double internal plasterboard backing.




Masonry

Exterior wall with ceramic bricks of 12 cm. Extruded EPS polystyrene insulation, 4 cm of insulation Rockwoll or similar and double internal plasterboard backing.

Dry partition system, double, reinforced, with thermal and acoustic insulation "rockwool" if appropriate in the areas defined by the interior design





Stonewalls

We want to include natural elements in the facades as well as the flowerpots on the terraces




Through out the complex either as and integrated part of the architecture or around the construction you will find lots of plants



Facade

Walls and ceiling are made with a smooth plastic paint throughout the apartments. Standard paint is RAL 9010. On the outside, the cladding is made of coloured, water-repellent single-layer mortar.





Double Glazing

4+4/14/4+4 _ Ug:1,4 Factor Solar: 0,36

Blinds

Lamel blinds in bedrooms from Griesser. The lamels opens and closes, gives a nice interior atmosphere.



Exterior Carpintry

Windows made of aluminium with a high quality thermal and double glazing, with low termal emission.

Carpentry From SCHUCO or similiar in antrasite colour.

Laminated double thickness safety glass railings on terraces 8+8 (10+10).





Interiors

22


Ceilings

Flooring

Kitchens

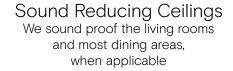
Bathroom Tiles





LED Lights


To create a nice ambient we use curtain boxes in the living room and bedrooms. All with LED Lights





False ceiling made of smooth laminated plaster plates with galvinased steel profiles. Curtain rods by main windows in the living room and bedrooms. All with LED Light and pre-instalation for electric blinds. Living room and dining area with sound proofed ceiling, when applicable.





Floor Tiles

The floor tiles are from Porcelanosa Standard tile is: Vela Smoked 60x60 rectified From Venis Projects.

Laminated Wooden Floors

To create a nice ambient we use laminated wooden floors in the bedrooms and living rooms.



Flooring


The floors of the apartments are of high quality porcelain from Venis Projects by Porcelanosa. 60 x 60 cm slabs and a mathcing skirting board of 7 cm integrated into the walls.

Wooden floors in the bedrooms and living rooms.

On the terraces, same porcelain material, with anti-slip treatment.

Clients can choose between different models and colours.





ARAN CUCINE

Kitchen furniture by famous Italian brand Aran Cucine.
Cabinets and drawers
5 layered laquered.

WORKTOP
Worktop from Xtone by Porcelanosa.

Worktop from Xtone by Porcelanosa. Ceramics of 12 mm up to 320 cm in length.





SINK

Kitchen sinks from Blanco. Comes in different colors. Standard size: 50 x 50 cm.


Kitchens

High quality kitchens from Italian brand, Aran Cucine. Fronts laquered in 5 layers, while gribs are laquered in 7 layers.

Worktops from Xtone by Porcelanosa. 12 mm high quality ceramics up to 320 cm en in length.

Combi oven/Steam, microwave, warming drawer, fridge/freezer, dishwasher and washing machine from Siemens. Induction and extractor: Bora Pure





Wall Tiles

The floor tiles are from Porcelanosa Standard tile is: Vela Smoked: 31,6 x 100 cm rectified

Contrast Tile

To breake the lines between for example the shower and sink we use:

"Old Natural" 33,3 x 59,2 cm rectified



Bathroom tiles

Showers and wall with bahtroom furniture and mirror tiled. Type, color and size to be choosen by client within the Venis Projects range of wall tiles.





Installations 28

Plumbing

Bathroom Fittings


Electricity

Bathrooms

Domotics

Carpintry

Heating, Air conditioning and Ventilation





Tubes All plumbing

Aerothermic System The production of domestic hot water is carried out by aerothermic system.



Plumbing

Complete plumbing installation with hot and cold sanitary water; cut off valves in all wet rooms, 200-litre electric tank with Aerothermics pump for heat recovery. All tubes are insulated to reduce sounds from water. All sanitary water is being recirculated for instant hot water in the bathrooms and kitchen.

Tap for hose connection on the terrace.





Shower

Hand shower and rain shower from Hans Grohe. Control panel by entrance of the shower for easy control.

Toilets

Duravit by Starck 3 Rimless Suspended toilet Pushbutton from Geberit.



Bathroom fittings

Sanitation from Hansgrohe with control buttons by the entrance to the shower, so you don't get wet before the water reaches a nice temperature (all domestic hot water is recirculation to reach temperatur fast).

Bathroom furniture from Duravit/Aran.

Toilet from Duravit, model Starck 3 rimless.





Lights

All spotlights are integrated into the ceiling. Living room, dining room and kitchen are all dimable.

Sockets
Sockets from JUNG.
Bedrooms have integrated
USB A and C soockets



Electricity

Apartment with high electrification (9,2 KW) complying with current regulations.

Switches and sockets from ???JUNG??? Model LS 990.

The lightning with recessed spotlights in false ceilings.

Wall embedded lightning and outdoor wall fitting.

TV sockets in living room and bedrooms.





Blinds
Control your blinds from the
Smart Home System

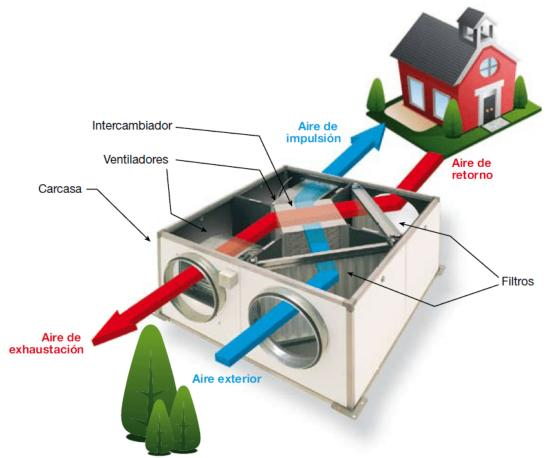
Video Doorbell Control the doorbell from the Smart Home System



Domotics

From the domotics you can control the lights, blinds and also see the video doorbell.

In addition you can control the underfloor heating as well as the air conditioning from a smart phone.






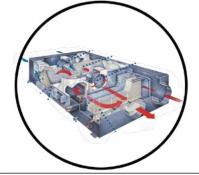
Air Zone

Control the temperature seperately in each room. The air condition can also be controlled from a smartphone



All apartments comes with water based underfloor heating. In addition comes also electric underfloor heating in the bathrooms.





Ventilation

Ventilation with heat recovery.

The air inside the property is changed at least every 24 hours.

Heating, air conditioning and ventilation

Air conditioning via ducts with direct expansion heat pump. To secure a nice and silent air flow from the air condition, we use long and discrete grills, when applicable.

Towel radiator in master bathroom. Pre-instalation for towel radiator on all other bathrooms. Electric underfloor heating in bathrooms. Installation of air renewal with heati recovery. The air inside the apartment is changed at least every 24 hours.





Wardrobes

Our wardrobes are laquered in white. Interior with drawers and shelves. A sensor will automatically turn on the LED Light

Doors
Laquered in white.
Standard height of 220 cm.
All internal doors with a rubberband to limit noise.





Skirtings


All skirtings are integrated into the wall. 7 cm of either the same ceramics as the tiles or laquered in white where there is wooden floors.

Carpintry

Entrance security door according to design project. Polywood stepfoor in laquered white with magnet lock and rubber band to reduce noises.

Smooth pantographed wardrobe front with smooth hinged doors made of water-repellent MCF. Wardrobes are designed according to the project: LED lighting and movement sensor in master bedroom.





Bora Pure
Induction plate with 4 zones
and integrated carbon
filter extractor.

SPECIAL FEATURES 36

BORA HUB
FOOD ELEVATOR
DOUBLE PARKING
WINE ROOM
AIR CONDITION
CHIMNEA
QUOOKER
DECALCIFIER
STORAGE ROOM
TERRACE DESIGN




Food Elevator

Between the main kitchen
and the exterior kitchen on the
penthouse apartments you will find
a practical food elevator.



Double Parking

All 3 bedroom apartments comes with a double parking.



Air Condition Grills

To secure a nice and silent air flow from the air condition, we use long and discrete grills, when applicable



Wine Room

All 3 bedroom apartments comes with a build-in wine room.
Backwall decorated with natural stone.



All penthouse apartments comes with a bio-ethanol chimnea by the living room and dining area





Quooker

All kitchens comes with a Quooker tap with instant boiling water.



Storage Room

To secure a nice and silent air flow from the air condition, we use long and discrete grills, when applicable



Standard is a decalcifying system to soften the water.



Terrace Design

The huge terraces offers lots of possibilities to make a nice individual design with exterior kitchen, greenery, putting green and much more.
Contact us for various options.







Communal Areas 40

Swimming pool

Fitness





Private Areas
All 1st floor apartments
will have their own private
areas by the communal
swimming pool

Sun Deck

Apart from the artificial grass area around the pool you will find a nice sun deck for sunbeds and towels.



Swimming pool

Located infront of the apartment block you will find a communal swimming pool for all property owners to use. The swimming pool is 25 meters long, which makes it ideal for swimming. All 1st floor apartments will have their own private areas by the communal swimming pool. Around the swimming pool you find also find a deck for sundbeds towels. All surrounded with a stunning palmtrees and greenery.





Running





Rowing

Fitness

The show apartment on plot 24 will turned into a communal gym for the property owners in bl. 24 and 25. Here you will find machines for running, cycling and rowing as well as benches for weight training and separate handweights.



Buildings Specifications Limonero 25 Notice that all render and materials are indicative and non contractual



Calle Beethoven 15, 2 pl, p 7E 08021 Barcelona Cataluña CIF: B09951070

+34 692 084 079 info@greenestates.es www.greenestates.es